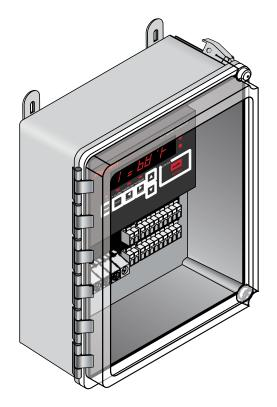
# C910-485



# SINGLE-POINT HEAT-TRACING CONTROL SYSTEM



#### **PRODUCT OVERVIEW**

The nVent RAYCHEM C910-485 is a compact, full-featured, microprocessor-based, single-point commercial heating cable control system with integrated equipment ground-fault protection. The C910-485 provides control and monitoring of electric heating cable circuits for commercial heating applications. The C910-485 can be set to monitor and alarm for high and low temperature, low current, and ground-fault level. The C910-485 includes an RS-485 communication module to remotely configure, control and monitor the heating cable circuits through a building management system (BMS).

# Control

The C910-485 measures temperature with one or two 3-wire 100-ohm platinum RTD(s) connected directly to the unit. The controller may be used in line-sensing, ambient-sensing and proportional ambient-sensing control (PASC) modes. The C910-485 may also be connected into the ACS-30 system for single circuit extensions. When in the ACS-30 system it is controlled by the ACS-UIT2 and has all the application functionality of the ACS-30 system.

#### Monitoring

A variety of parameters are measured, including ground fault, temperature, and current to ensure system integrity. The system can be set to periodically check the heating cable for faults, alerting maintenance personnel of a heat-tracing problem.Both an isolated solid-state triac relay and a dry contact relay are provided for alarm annunciation back to a building management system (BMS).

### **Ground-fault protection**

National electrical codes require ground-fault equipment protection on all heat-tracing circuits. The C910-485 controllers incorporate ground-fault sensing, alarm, and trip functionality internally. Heating cable circuits equipped with C910-485 controllers do not require additional ground-fault protection equipment, simplifying installation and reducing costs. The C910-485 automatically tests the integrity of the integrated ground-fault circuitry, ensuring protection in the event of a ground fault.

# Installation

**GENERAL** 

The C910-485 unit comes ready to install right from the box, eliminating the need for custom panel design or field assembly. The NEMA 4X-rated enclosure is approved for use in indoor and outdoor locations. Wiring is as simple as connecting the incoming and outgoing power wiring (up to 277 Vac) and an RTD.

The C910-485 operator interface includes LED displays and function keys that make it easy to use and program. No additional handheld programming devices are needed. Alarm conditions and programming settings are easy to interpret on the full-text front panel. Settings are stored in nonvolatile memory in the event of power failure.

# Communications

The C910-485 supports Modbus® protocol and includes an RS-485 communications interface. RAYCHEM ProtoNode multi-protocol gateways are available to integrate the C910-485 or ACS-30 into BACnet® and Metasys® N2 BMS systems.

Area of use	Nonhazardous locations
Approvals	Nonhazardous locations
Supply voltage	100 Vac to 277 Vac, +5 / –10%, 50/60 Hz Common supply for controller and heat-tracing circuit
ENCLOSURE	
Protection	Type 4X
Materials	FRP
Ambient operating temperature range	-40°F to 140°F (-40°C to 60°C)

-40°F to 185°F (-40°C to 85°C)

0% to 90%, noncondensing

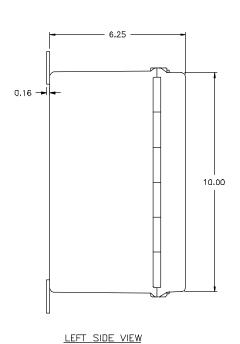
## CONTROL

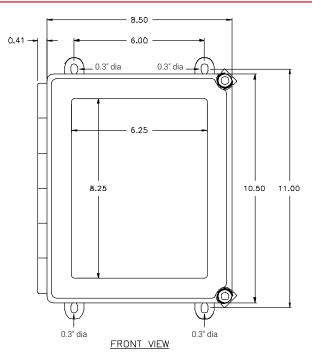
Relative humidity

Relay type	Double-pole, mechanical	
Voltage, maximum	277 Vac nominal, 50/60 Hz	
Current, maximum	30 A @ 104°F (40°C) derated to 20 A @ 140°F (60°C)	
Control algorithms	EMR: On/off, proportional ambient sensing control (PASC)	
Control range	0°F to 200°F (-18°C to 93°C)	

#### **TYPICAL ENCLOSURE DIMENSIONS (INCHES)**

Ambient storage temperature range





# MONITORING

Temperature	Low alarm range 0°F to 180°F (−18°C to 82°C) or OFF High alarm range 0°F to 200°F (−18°C to 93°C) or OFF
Ground fault	Alarm range20 mA to 100 mATrip range20 mA to 100 mA
Current	Low alarm range 0.3 A to 30 A or OFF
Autocycle	Diagnostic test interval adjustable from 1 to 240 minutes or 1 to 240 hours
TEMPERATURE SENSOR INP Quantity	Two inputs standard
Types	100 $\Omega$ platinum RTD, 3-wire, $\alpha$ = 0.00385 ohms/ohm/°C Can be extended with a 3-conductor shielded cable of 20 ohms maximum per conductor
ALARM OUTPUTS	

AC relay	Isolated solid-state triac, SPST, 0.75 A maximum, 100 Vac to 277 Vac nominal	
Dry contact relay	Pilot duty only, 48 Vac/dc, 500 mA maximum, 10 VA maximum resistive switching	
Note: Outputs are configurable as "open on alarm" or "close on alarm"		

# PROGRAMMING AND SETTING

Method	Programmable keypad				
Units	Imperial (°F, in.) or Metric (°C, mm)				
Digital display	Actual temperature, control temperature, heater current, ground fault, programming parameter values, alarm values				
LEDs	Heater on, alarm condition, receive / transmit data				
Memory	Nonvolatile, restored after power loss, checksum data checking				
Stored parameters (measured)	Minimum and maximum temperature, maximum ground-fault current, maxim heater current, contactor cycle count, time in use				
Alarm conditions	Low / high temperature, low current Ground-fault alarm, trip RTD failure, loss of programmed values, or EMR failure				
Other	Password protection				
CONNECTION TERMINALS					
Power supply input	Screw terminals, 22–8 AWG				
Heating cable output	Screw terminals, 22–8 AWG				
Ground	Two box lugs, 14–6 AWG				
RTD/alarm/communications	28–12 AWG spring clamp terminals				
MOUNTING					
Enclosure	Surface mounting with four fixing holes on 7.25 in x 11.7 in (184 mm x 297 mm) centers Hole diameter: 0.31 in (8 mm)				
COMMUNICATIONS WITH C910-485					
Protocol	ModBus RTU / ASCI I				
Topology	Multidrop, daisy chain				
Cable	Single shielded twisted pair, 26 AWG or larger				
Longth	4000  ft (1.2  km)  maximum  @ 0600  haud				

4000 ft (1.2km) maximum @ 9600 baud

Up to 32 devices without repeater

Programmable

Length

Quantity

Address

# **ORDERING DETAILS**

RAYCHEM C910-485 Single-point Heat-Tracing Control System					
Description	Catalog number	Part number	Weight/lbs		
<b>RAYCHEM C910-485</b> controller in an 8" x 10" FRP enclosure with polycarbonate cover. 2-pole 30 A EMR. Controls a single circuit with a 2-pole electromechanical relay. Includes isolated 2-wite RS-485 communication board. (Approved for nonhazardous locations only)	C910-485	10170-026	15		
RTD Sensors					
100-ohm platinum RTD with 10 foot stainless steel corrugated sheath	RTD10CS	RTD10CS	1.0		
RTD, ambient, cable style	RTD-200	254741	0.1		
RTD, –100°F to 900°F, pipe mounted	RTD4AL	RTD4AL	1.2		
Protocol Gateways					
RAYCHEM ProtoNode-RER: BACnet MST/IP and Metasys N2 protocol gateway	ProtoNode-RER	P000002008	1.3		

# **North America**

Tel +1.800.545.6258 Fax +1.800.527.5703 info@nvent.com



Our powerful portfolio of brands: **nVent.com** CADDY ERICO HOFFMAN RAYCHEM SCHROFF TRACER

©2018 nVent. All nVent marks and logos are owned or licensed by nVent Services GmbH or its affiliates. All other trademarks are the property of their respective owners nVent reserves the right to change specifications without notice.

Raychem-DS-H58374-C910series-EN-1812